



PRE - PRIMARY SECTION-**CLASS-PLAYGROUP**

FROM THE PRINCIPAL'S DESK....

If Life were predictable, it would cease to be life, and be without flavour.

Dear Students.

These summer months of May and June help us to take stock of ourselves as we rest, replenish our minds and get revitalized for the busy months ahead. The holidays ensure perfect family time and opportunities for travel and pursuing interests and hobbies.

They say that an umbrella, a book and the mind only work when open!!! So let us open our minds and embrace the various ways in which we can enhance our thoughts, empower our learning and expand our knowledge during the summer break.

The Summer Holiday Engagement of 2024 comes with a special intent and purpose.

Each challenging and interesting project will take you on a journey....a journey of self discovery and introspection.

Every task will have a significant FUN quotient as well as an inherent reward of knowledge attained.

Almost all options will require a bit of family involvement because we want our Goenkan minds to communicate and collaborate with friends, parents and siblings. In our educational experience, we should always keep pace with our surroundings for which social interactions are the key.

In my opinion, all efforts are appreciated and I value the importance of creativity and individual strengths of all students.

Hope everyone enjoys the roller coaster ride and the overall impact of learning from this Goenkan initiative of the Summer Holiday Engagement 2024-25.

Let us reinvent ourselves through mutual sharing, working together and internalizing progressive ideas.

M. Dutta (Principal)



G. D. GOENKA PUBLIC SCHOOL, KANPUR CLASS- PLAY GROUP



Summer Holiday Homework

Session: 2024-2025

"Summer means happy times and good sunshine. It means going to the beach, having fun with family and friends".

Dear Parents, Greetings!!

Summer vacations are round the corner and spells fun and frolic for our tiny tots. While fun is intrinsic to their age, fruitful occupation of their time is also of vital importance towards children as a progressive learning graph.

- 1. Kindly make a short video of your child doing spooning activity of macroni with one bowl to another with the help of spoon.
- 2. Make different shapes with the help of clay and stick it on drawing sheet.(Square,circle)
- 3. Ladyfinger printing on fish.
- 4. Water the plants make a short video while the child is performing on the same.
- 5. See the picture of farm animals in your picture dictionary book and say the sound of your favourite animal and make a short video.
- 6. Visit the supermarket and observe the different varieties of seasonal fruits and vegetables
- 7. Using match sticks make patterns standing line and sleeping lines and paste it in drawing sheet.
- 8. Tear and paste green paper on the turtle.
- 9. Do the rhymes with the actions:-
- •Are you sleeping brother John •Main tota main tota
- 10. English- Revision of jolly phonic sounds

Tracing of letter L,T,F.

Maths:-Revision of sequence counting 1-5

Tracing of numeral 1.

Patterns:- standing and sleeping line.

EVS:- Revision of farm animals.



G.D. GOENKA PUBLIC SCHOOL, KANPUR La Petite **CLASS-PLAYGROUP SUBJECT - ENGLISH**



NAME	DATE:
	DAIL

Tracing letter L







G.D. GOENKA PUBLIC SCHOOL, KANPUR CLASS-PLAYGROUP SUBJECT - ENGLISH



		SUBJECT - ENGLISH	
NAME		D.	ATE:
Tracing lett	er F:-		
		\	
- 1			
		J	OLDER TON
•)	Fish
	:		
		:	:

	•		
1			
	1		
	i		

Anna and Anna and Anna Corporation and Anna and




G.D. GOENKA PUBLIC SCHOOL, KANPUR CLASS-PLAYGROUP SUBJECT - ENGLISH



NAME-	DATE:
- 12 - 17 - 1	

Tracing letter T:-





:	:	:
:	: :	:
•		
•	•	•
:	:	:
•	•	•
:	:	•
*	:	
:	:	
:	;	•
55	25	
•	•	•
:	:	:
:	;	:
•		
•	•	•
:	:	:
•		
•		
:		:
:	:	
•		
:	:	
·	·	•
:		
•	•	!
:	:	:
•	•	
•	•	
:	:	:
:	•	
•	•	
•	•	
:	:	
:	:	
•	•	
	•	






NAME- _____ DATE:____ Tracing numeral 1:-





NAME	DATE:
------	-------

Tear and paste green paper on turle:-








NAME-	 DATE:


Ladyfinger printing on fish:-







Colour the picture:-



WATERMELON





NAME	SUBJECT - ART & CRAFT	DATE:	
Scribble	with different colours:-		
Г			
L			





NAME-	 DATE:

Colour the given picture -



HAPPY HOLIDAYS

